RESEARCH ARTICLE

The last Pleistocene glaciations phylogeography episode of *Phaneroptera falcata* (Poda, 1761) (Orthoptera: Tettigoniidae) in the Volga River basin based on the mtDNA Cytochrome C Oxidase subunit 1 (COI) gene fragment

Inessa O. Karmazina¹, Stanislav K. Korb², Andrey P. Mikhailenko³, Alexander B. Ruchin⁴, Nikolai V. Shulaev⁵, Leonid V. Egorov^{4,6}, Victor V. Aleksanov⁷

- I Kazan branch of the Russian Entomological Society, Kazan, Russia
- **2** Nizhny Novgorod branch of the Russian Entomological Society, Nizhny Novgorod, Russia
- 3 Lomonosov Moscow State University, Faculty of Biology (Botanic Gardens), Moscow, Russia
- 4 Joint Directorate of the Mordovia State Nature Reserve and National Park «Smolny», Saransk, Russia
- 5 Kazan (Volga region) Federal University, Kazan, Russia
- **6** State Nature Reserve «Prisursky», Cheboksary, Russia
- 7 Ecological club «Stenus», Kaluga, Russia

Corresponding author: Stanislav K. Korb (stanislavkorb@list.ru)

Academic editor: R. Yakovlev | Received 10 March 2020 | Accepted 12 April 2020 | Published 18 September 2020

http://zoobank.org/BF258708-8FCE-4E2F-9DC0-4060330D2A40

Citation: Karmazina IO, Korb SK, Mikhailenko AP, Ruchin AB, Shulaev NV, Egorov LV, Aleksanov VA. (2020) The last Pleistocene glaciations phylogeography episode of *Phaneroptera falcata* (Poda, 1761) (Orthoptera: Tettigoniidae) in the Volga River basin based on the mtDNA Cytochrome C Oxidase subunit 1 (COI) gene fragment. Acta Biologica Sibirica 6: 279–291 https://doi.org/10.3897/abs.6.e56139

Abstract

This study is to research the phylogeography of *Phaneroptera falcata* (Poda, 1761) in the Volga river basin based on the mtDNA Cytochrome C Oxidase subunit 1 (COI) gene fragment at the last Pleistocene glaciation episode. The studied location is the Volga river basin, a territory within the central and partially southern parts of European Russia; it includes the rivers Volga, Oka, Khoper and Don basins. We used the traditional molecular phylogeography methods: mtDNA COI gene fragment from the key locations within the studied area was sequenced and then analyzed (cladogram topology, haplotype di-

versity, cladogram calibration etc.). The phylogenetic tree shows the dispersion of our samples over the following regions: Lower Volga, Middle Volga, Lower Oka, Middle Oka, Upper Oka, Don basin, Khoper basin. Nine haplotypes determined from our samples; they are grouped into 7 haplogroups. Six of them are in the basins of the main rivers of the Volga region: three haplogroups - on the Oka (Upper, Middle and Lower Oka respectively), haplogroups of the Khoper and Don basins, and the haplogroup of the Middle Volga combining two subgroups - Lower and Middle Volga basins. The distribution of found haplogroups correlates with big river basins in the Volga area (Volga, Oka, Khoper, Don).

Keywords

Orthopteroid insects, distribution, phylogeography, dispersion age

Introduction


Phaneropterinae is one of the largest subfamilies in the family Tettigoniidae. There are 338 valid genera and 2162 species in the world fauna (Cigliano et al. 2020). Phaneroptera Audinet Serville, 1831 is distributed in Eurasia and Africa (Bey-Bienko 1954; Storozhenko 2004). It has about 38 valid species (Storozhenko and Paik 2007; Cigliano et al. 2020), two of them are found in Russia. Most of the species of this genus occur in tropical areas. Phaneroptera falcata (Poda, 1761) (figs 1, 2) is a trans-eurasian subboreal species (Sergeev 1986). It occurs in southern and central parts of European Russia as well as in South Siberia, Transbaikalia, South of the Amur Region, Khabarovsk Krai and Primorsky Krai. It also inhabits Europe outside of Russia, Northern Iran, Caucasus, Transcaucasia, Kazakhstan, Central Asia, Mongolia, China, Taiwan, Korea, and Japan (Storozhenko 2004; Storozhenko and Paik 2007). Taking into account the latest data on the distribution of P. falcata, the species belongs to the forest-steppe, Palaearctic complex of species. The species inhabits meadows, forest margins and closely related biotopes (figs 3, 4). It is meso-xerophilic, often found in pastures and wastelands, but requires stand canopy density and a certain height of grass (Adakhovsky 2006). It prefers lowland (flood) meadows with sedges, open areas with shrubs and grasses, and margins of floodplain forests (on the border of the ecotone).

P. falcata feeds on the trees and bushes as far as on the tall grass species, its food preferences are young leaves and juicy fruits. Population fluctuations of P. falcata can be economically dangerous at this time because it can damage some crops.

According to current research, recently in Eurasia, the range of P. falcata has expanded in the western, north-western and eastern directions (Felix et al. 2004; Kočárek and Holuša 2006; Grein, 2007; Iorgu et al. 2008; Ivinskis and Rimšaitė 2008; Kočárek et al. 2008; Zuna-Kratky et al. 2009; Böhme et al. 2011; Handke et al. 2011; Stohr et al. 2011; Sokolovskis and Suveizda 2012; Budrys et al. 2015; Aleksandrowicz 2017). In Russia during last 25 years, *P. falcata* has spread to the east, reaching the Tyumen (Sergeeva and Kapitonov 2017) and Novosibirsk regions (Sergeev 2004). Since 2003, P. falcata has been regularly found not only in the south, but also in the northeast of the Trans-Ural forest zone (Stolbov et al. 2016). In West Siberia, P. falcata has

been recorded in the south of the Omsk region and in the Altai territory (Efremova and Sergeev 2009). In addition, Adakhovsky (2016), Ozersky and Tislenko (2015), Ozersky (2017, 2019) Ruchin and Mikhailenko (2018) noted its active distribution northwards and westwards. The species was discovered in the Novgorod region in 2013 and in Saint Petersburg in 2015 (Ozersky and Tislenko 2015). In 2011, P. falcata was recorded in Kirov and in the South-East of the Kirov region (Yuferev 2011).

Area fluctuation is a natural phenomenon in zoogeography. Today it is common, as global warming causes thermophilic species to colonise the new areas that have become habitable (Berezenko and Milchakova 2018; Mikhaylov and Vinarski 2018;



Figures 1-4. Phaneroptera falcata in nature and its biotope. I, 2: insect in nature; I - Tula Region, Belgorodye village environs, photo by A. Mikhailenko; 2 - Volzhsko-Kamsky Nature Reserve, Raif part, photo by N. Shulaev. 3, 4: biotopes; 3 - Tararstan Republic, Belaya river valley, photo by N. Shulaev; **4** – Republic of Mordovia, near Temnikov, photo by A. Ruchin.

Rozhnov et al. 2019). During the Quarternary period, there were many climate fluctuations that affected the composition of flora and fauna in different historical periods (Elias 2013; Kurnaz and Kutrup 2019). Using modern methods, in particular, the analysis of DNA markers, it is possible to find out the main ways of forming the modern range of a particular species with a high degree of credibility (Todisco et al. 2010; Kaya and Ciplak 2017; Wang et al. 2019). In similar phylogeographic studies, orthopteran insects were model objects (Bugrov et al. 2010; Ferreira and Ferguson 2010; Kindler et al. 2012; Kaya et al. 2015; Chobanov et al. 2016; Mugleston et al. 2018; Çiplak et al. 2020).

Such a study has never been conducted for *P. falcata*. In this paper, based on the analysis of the mtDNA COI sequence, we study the phylogeography of P. falcata in the Volga basin.

Material and methods

DNA testing was performed on 16 samples (Table 1). The first Cytochrome Oxidase subunit (COI) was selected for testing. Sequencing was performed at the University of Guelf (Canada) as part of the BOLD project (Ratnasingham and Hebert 2007) using protocols described by Wilson (2012).

The material was collected in the field by entomological netting. After collection, the material was placed into 95% ethanol to store it. Data processing was performed using the following software: Microsoft Excel, SPSS Statistica for Windows, MEGA X, BioEdit version 7.2.5, DNASP version 1.2.5, BEAST ver. 2.0.

The sequence KY963195 (Phaneroptera nigroantennata Brunner von Wattenwyl, 1878) mined from the GenBank database used as an outgroup for phylogenetic reconstructions. In addition, the following sequences from the BOLD database were used: GBMH3924-08 (Spain, Barcelona; P. falcata); OTAS353-14 (Australia, New South Wales; undefined species); RBTC1711-16 (China, Zheyang, P. nigroantennata); RBTC1820-16 (China, Zheyang, undefined species); RBTC1905-16 (China, Zheyang, undefined species); RBTC593-16 (China, Hebei, undefined species); RBTC599-16 (China, Ganxi, undefined species).

Table	I. Material	sequenced	in	this study.	
-------	-------------	-----------	----	-------------	--

No	Sequence ID	Collection date	Region	Locality
1	PF27	-	Kaluga Region	Yukhchnov Distr., Pavlistshev Bor
2	PF28	23.09.2006	Moscow Region	Serpukhov distr., southern borders of Prioksko-Terrasny Nature Reserve
3	PF29	31.07.2007	Republic of Tatarstan	Nizhniyaya Kama
4	PF31	08.2008	Republic of Tatarstan	Alkeevsky Distr., Chubvrod forest farm
5	PF32	02.07.2015	Penza Region	Serdobsk Distr., NE of Konstantinovka
6	PF33	20.07.2016	Samara Region	Zhigulevsky Nature Reserve, Bakhchilova Polyana

No	Sequence ID	Collection date	Region	Locality
7	PF34	04.08.2018	Republic of Mordovia	Kochkourovo Distr., Podlesnaya Tavla
8	PF48	12.08.2018	Lipetsk Region	Lipetsk
9	PF49	14.08.2018	Republic of Mordovia	Insar Distr., Verkhnyaya Lukhma
10	PF51	14.08.2018	Republic of Mordovia	Insar Distr., Verkhnyaya Lukhma
11	PF57	15.08.2018	Ulyanovsk Region	Inza Distr., Tiyapino
12	PF60	17.08.2018	Chuvash Republic	Yalchiksky Distr., Eshmikeevo, Yalchiksky cluster of the Nature Reserve «Prisursky»
13	PF66	18.08.2018	Moscow Region	Serebryanyi-Prud Distr., SW of Krutovez
14	PF70	29.08.2018	Tula Region	Vodyanoe Pole
15	PF76	30.08.2018	Chuvash Republic	Alatyrsky Distr., Atrat, Alatyrsky cluster of the Nature Reserve «Prisursky»
16	PF80	2018	Republic of Tatarstan	Zelenodolsk Distr., Volga-Kama Nature Reserve

Results

The phylogenetic tree (Fig. 5) shows the dispersion of our samples over the following regions: Ulyanovsk and Samara Regions (the Lower Volga), Tatarstan and the southeast of Chuvashia (the Middle Volga), the Republic of Mordovia and the south-west of Chuvashia (the Lower Oka, Lower Sura), Moscow Region (the Middle Oka), Tula and Kaluga Regions (the Upper Oka), Lipetsk Region (the Don basin), Penza Region (the Khoper basin).

The geographical distribution of the analyzed sequences by the specified regions is shown in Fig. 6.

Nine haplotypes determined from our 16 samples (Fig. 7), the haplotype diversity is 0.927, the haplotype diversity variance is 0.001, the standard deviation is 0.038; haplotypes form seven haplogroups.

There are the following features for the distribution of haplotypes: the average value of nucleotide differences is 2.8 (the average p-distance is 0.02), 15 of the 658 bp are polymorphic, and the remaining sites are monomorphic. The region from 63 to 190 sites is identical for all studied sequences (the stored sequence), this is:

TACCTAATTGGAGATGATCAAATTTATAATGTAATTGTTACTGCT-CACGCATTTGTAATAATCTTCTTTATAGTTATACCTATTATAATTGGAG-GATTTGGTAATTGATTAGTTCCTTTAATACTAGG.

When analyzing the use of codons, the value of the scaled Chi-square ranges from 0.375 (the Khoper basin) to 0.416 (the Upper Oka); the average of the calibrated Chi-square is 0.380.

The selected haplotypes are grouped into seven haplogroups. Six of them are in the basins of the main rivers of the Volga region: three haplogroups - on the Oka (the Upper, the Middle and the Lower Oka respectively), haplogroups of the Khoper and Don basins, and the haplogroup of the Middle Volga combining two subgroups - the Lower and the Middle Volga basin, and the Middle Volga.




Figure 5. Phylogenetic tree of *Phaneroptera falcata* of the Volga region. ML, Kimura-2 parameter model, 10000 bootstrap-replications.

Discussion

Pleistocene glaciations were located along the beds of large rivers far to the south. According to Sibrava et al. (1986), during the glacial maxima of the early Valdai glaciation (Shestikhinsky and upper Volga maxima), the placore glaciation along riverbeds reached the Lower Don, Khoper and Oka. P. falcata has features of distribution in the Volga region: the main haplogroups are strictly confined to the basins of large rivers, which recently were the "guides" of the ice sheets.

Based on the distribution of haplotypes of *P. falcata* it is possible to recover partially the ways of the migrations of its ancestor in its European part of area (in the Volga river basin).

The phylogeography of *P. falcata* in the last glaciation period shown in Fig. 8. It has three main events received from the Bayesian analysis of our sequences set. 1st divergence of the ancestral population to South European and Central European branches (Volga river basin populations belong to the Central European branch



Figure 6. Localities of sequenced samples and approximate haplotype ranges of Phaneroptera falcata (sample color as in Fig. 1).

and marked in Fig. 8 by grey color). 2nd divergence of Khoper and Volga-Oka basins populations. 3rd divergence of Oka basin populations (upper course and middle course parts). The time calibration of these events is impossible due to the absence of fossils; we can, however, use the well-known geological history of this region to make approximate timings of these events.

There are the following stages in the history of distribution of the ancestor of *P*. falcata on the territory of the Volga river basin at the last glaciation time:

1. The ancestor of *P. falcata* colonised the southern parts of its modern range in European Russia and actively moved northwards. This is due to the gradual formation of conditions close to current in the pre-glaciation period of the middle Pleistocene (Elias 2013), which contributed to the adaptive radiation of forms close to modern. At that time, the most ancient haplogroups were formed: Oka, Volga, Khoper, Don.

- 2. The clades of the ancestor of *P. falcata* that inhabit the Oka and Volga basins were separated in the end of the Pleistocene period. About 10-15 000 years ago in the territory of the Oka river basin formed the system of rivers and their valleys close to its modern view (Runkov and Maskaikin 2018).
- 3. The division of haplogroups of the ancestor of *P. falcata* in the Ciscaucasus and the southern part of Western Europe. We cannot explain it in this study due to the lack of material, but the most likely reason for this division was the division of ancient ancestor populations into two large areas during the maximum of the Don glaciation.
- 4. Finally, the last event that can be traced is the separation of haplogroups of the Oka basin (the Lower and Upper Oka) after the last glaciation at the end of the Pleistocene period. At that time, the parts of the Moscow glaciation that divided the area of the ancestor of *P. falcata* into two sections (Upper and Lower ones) descended in narrow parts along this territory (Milanovsky 1940; Spiridonov 1954; Shik 2010)

So, basing on the current material, we can confirm the division of this subboreal hygromesophytous species according the main river basins, where it forms the separate subpopulations characterized by their own haplotypes.

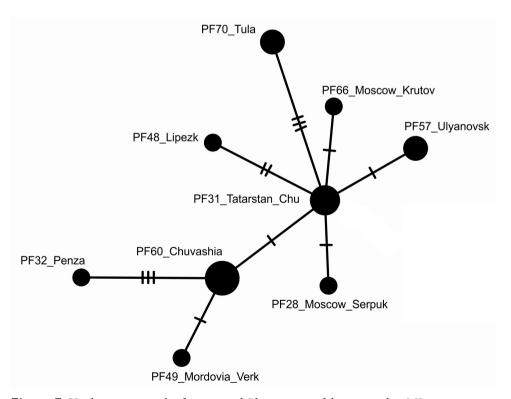


Figure 7. Haplotype network of sequenced *Phaneroptera falcata* samples. MJ.

Conclusions

Phylogeography of *P. falcata*, hygromesophytous species, colonize the basins of major rivers. The history of the group in the Volga basin, traced on the available material, correlates with the past geological events (last Pleistocene glaciation events); the largest of them are account for the key moments of settlement of the ancestor of this species in the region.

It is obvious that the model we have constructed for the distribution of the ancestor of *P. falcata* in the region will be similar for many other species with similar ecology; this can be verified using mtDNA markers.

It is necessary to study in detail the relationship between the populations of the ancestor of *P. falcata* of the Middle Volga region in the Quaternary period, as a region with the least studied Quaternary history.

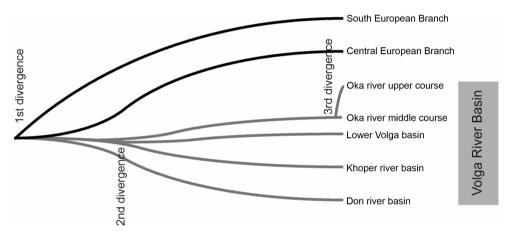


Figure 8. Phylogeography events of *Phaneroptera* in the Volga river basin in Pleistocene. Gray indicates the ancestor of *P. falcata* in the Volga river basin.

Acknowledgement

The authors are grateful to the team of BOLD project for the sequencing of materials.

References

Adakhovsky DA (2006) Materials on the fauna, distribution and ecology of straight-winged insects (Orthoptera) Udmurtia. Bulletin of Udmurtia University Biology 10: 120-121. [in Russian]

Adakhovsky DA (2016) Modern processes of expanding the ranges of individual insect species (Hexapoda: Orthoptera, Mantodea, Hymenoptera) on the territory of Udmurtia. Collection of works of the Russian Entomological Society 12: 11. [in Russian]

- Aleksandrowicz O (2017) First record of sickle-bearing bush-cricket Phaneroptera falcata (Poda, 1761) (Orthoptera, Phaneropteridae) in Middle Pomerania. Baltic Coastal Zone, Journal of Ecology and Protection of the Coastline 21: 87-90. https://doi.org/10.2478/ v10191-012-0011-0
- Bey-Bienko GY (1954) Fauna of the USSR. Orthopters Tettigonioidea: Phaneropterinae. Vol. 2, No. 2. Moscow: USSR Academy of Sciences Publ. 387 p. [in Russian]
- Berezenko NS, Milchakova NA (2018) Long-term changes of macrophytobenthos of «Sudzhuk Lagoon» Natural Monument (Black Sea). Nature Conservation Research 3(4): 59–67. https://doi.org/10.24189/ncr.2018.060
- Böhme W, Geissler P, Wagner P (2011) A remarkable record of Phaneroptera falcata (Poda, 1761) (Saltatoria: Phaneropteridae) from north-eastern Poland. Bonner Zoologischer Bulletin 60: 109-111.
- Budrys E, Bačianskas V, Budrienė A, Ferenca R, Gliwa B, Ūsaitis T (2015) Recent expansion of Phaneroptera falcata in Lithuania (Orthoptera: Phaneropteridae). New and rare for Lithuania Insect Species 27: 7–11.
- Bugrov AG, Novikova OS, Blinov AG (2010) Molecular phylogeography of chromosomal races of the Podisma sapporensis Shir. Bulletin of the Novosibirsk State University Series Biology clinical medicine 8(3): 118–123. [in Russian].
- Chobanov DP, Kaya S, Grzywacz B, Warchałowska-Sliwa E, Çiplak B (2016) The Anatolio-Balkan phylogeographic fault: a snapshot from the genus Isophya (Orthoptera, Tettigoniidae). Zoologica Scripta 46(2): 165-179. https://doi.org/10.1111/zsc.12194
- Cigliano MM, Braun H, Eades DC, Otte D (2020) Orthoptera Species File. Version 5.0/5.0. [last accessed 21.08.2020]. Available from http://Orthoptera.SpeciesFile.org
- Çiplak B, Kaya S, Gündüz İ (2020) Phylogeography of Anterastes serbicus species group (Orthoptera, Tettigoniidae): phylogroups correlate with mountain belts, but not with the morphospecies. Journal of Orthoptera Research 19(1): 89-100.
- Efremova OV, Sergeev MG (2009) The main types of communities of straight-winged (Orthoptera) forest-steppes of the right-bank Ob region. Bulletin of the Novosibirsk State University Series Biology, clinical medicine 7(4): 76–80. [in Russian]
- Elias SA (Ed.) (2013) Encyclopedia of Quaternary Science. Elsevier. 3576 pp
- Felix R, Van Hoof P (2004) A large population of the sicklebearing bush-cricket Phaneroptera falcata on the Oirschotse Heide (Orthoptera: Tettigoniidae). Nederlandse Faunistische Mededelingen 20: 13-16.
- Ferreira M, Ferguson JWH (2010) Do Mediterranean crickets Gryllus bimaculatus De Geer (Orthoptera: Gryllidae) come from the Mediterranean? Largescale phylogeography and regional gene flow. Bulletin of Entomological Research 100: 49-58. https://doi. org/10.1017/s0007485309006749
- Forest F (2009) Calibrating the tree of life: fossils, molecules and evolutionary timescales. Annales of Botany 104: 789–794. https://doi.org/10.1093/aob/mcp192
- Grein G (2007) Zur Ausbreitung von Phaneroptera falcata (Poda, 1761) und Conocephalus fuscus (Fabricius, 1793) in Niedersachsen. Articulata 22(1): 91–98.
- Handke K, Horstkotte J, Kleinekuhle J (2011) Neue Funde der Sichelschrecke Phaneroptera falcata (Poda, 1761) in Nordwestdeutschland. Articulata 26(2): 163-167.

- Iorgu I, Pisicã E, Pãis L, Lupu G, Iusan C (2008) Checklist of Romanian Orthoptera (Insecta) and their distribution by eco-regions. Travaux du Muséum National d'Histoire Naturelle «Grigore Antipa» 51: 119–135.
- Ivinskis P, Rimšaitė J (2008) Phaneroptera falcata (Poda, 1761) (Orthoptera, Phaneropteridae) in Lithuania. Acta Zoologica Lituanica 18: 270-272. https://doi.org/10.2478/ v10043-008-0039-3
- Kaya S, Boztepe Z, Çiplak B (2015) Phylogeography of the Poecilimon luschani species group (Orthoptera, Tettigoniidae): a radiation strictly correlated with climatic transitions in the Pleistocene. Zoological Journal of the Linnean Society 173: 1-21. https:// doi.org/10.1111/zoj.12202
- Kaya S, Çiplak B (2017) Phylogeography and taxonomy of the Psorodonotus caucasicus (Orthoptera, Tettigoniidae) group: independent double invasion of the Balkans from the Caucasus. Systematic Entomology 42(1): 118–133. https://doi.org/10.1111/syen.12197
- Kindler E, Arlettaz R, Heckel G (2012) Deep phylogeographic divergence and cytonuclear discordance in the grasshopper Oedaleus decorus. Molecular Phylogenetics and Evolution 65: 695–704. https://doi.org/10.1016/j.ympev.2012.07.025
- Kočárek P, Holuša J (2006). Recent expansion of bush-cricket *Phaneroptera falcata* (Orthoptera: Tettigoniidae) in northern Moravia and Silesia (Czech Republic). Scripra Facultatis Rerum Naturalium Universitatis Ostraviensis 163: 207–211.
- Kočárek P, Holuša J, Vlk R, Marhoul P, Zuna-Kratky T (2008) Recent expansions of the bush-crickets Phaneroptera falcata and Phaneroptera nana (Orthoptera: Tettigoniidae) in the Czech Republic. Articulata 23: 67-75.
- Kurnaz M, Kutrup B (2019) New distribution data of the vulnerable Mertensiella caucasica from Gümüşhane, Turkey. Nature Conservation Research 4(1): 109-111. https://doi. org/10.24189/ncr.2019.006
- Mikhaylov RA, Vinarski MV (2018) On clarification of the eastern boundary of the range of the freshwater snail Stagnicola (Corvusiana) corvus (Mollusca: Gastropoda: Lymnaeidae). Nature Conservation Research 3(3): 92–97. https://doi.org/10.24189/ncr.2018.022
- Milanovsky EV (1940) Essay on the Geology of the Middle and Lower Volga region. Moscow, Leningad: State scientific and technical publishing house of oil and mining and fuel literature. 275 p. [in Russian]
- Mugleston JD, Naegle M, Song H, Whiting MF (2018) A comprehensive phylogeny of Tettigoniidae (Orthoptera: Ensifera) reveals extensive ecomorph convergence and widespread taxonomic incongruence. Insect Systematics and Diversity 2(4): 1-27. https:// doi.org/10.1093/isd/ixy010
- Ozersky PV (2017) New findings of the Phaneroptera falcata (Poda, 1761) (Orthoptera, Tettigoniidae) in Pskov region. Functional morphology, ecology and life cycles of animals 17(1): 9–12. [in Russian]
- Ozersky PV (2019) To the grasshopper fauna (Orthoptera, Tettigoniidae) of the Pskov region. Amurian Zoological journal 11(1): 17–19. [in Russian]
- Ozersky PV, Tislenko IN (2015) To the Distribution of the common plate-wing (Phaneroptera falcata, Orthoptera: Tettigoniidae) in the North-West of Russia. Functional morphology, ecology and life cycles of animals 15(1): 101–103. [in Russian]

- Ratnasingham S, Hebert P (2007) BOLD: The Barcode of Life Data System (http://www.barcodinglife.org). Molecular Ecology Notes 7(3): 355-364. https://doi.org/10.1111/j.1471-8286.2007.01678.x
- Rozhnov VV, Lavrinenko IA, Razzhivin VYu, Makarova OL, Lavrinenko OV, Anufriev VV, Babenko AB, Bizin MS, Glazov PM, Goryachkin SV, Kolesnikova AA, Matveyeva NV, Pestov SV, Petrovskii VV, Pokrovskaya OB, Tanasevich AV, Tatarinov AG (2019) Biodiversity revision of a large arctic region as a basis for its monitoring and protection under conditions of active economic development (Nenetsky Autonomous Okrug, Russia). Nature Conservation Research 4(2): 1-28. https://doi.org/10.24189/ncr.2019.015
- Ruchin AB, Mikhailenko AP (2018) Fauna of mantids and orthopterans (Insecta: Mantodea, Orthoptera) of the Mordovia State Nature Reserve, Russia. Biodiversitas 19(4): 1194-1206. https://doi.org/10.13057/biodiv/d190403
- Runkov SI, Maskaikin VN (2017) Paleogeography of the glaciation times on the territory of Mordovia in Pleistocene. Sovremennye problemy territorialnogo razvitiya 2017 (3): 1–17. [in Russian]
- Sergeev MG (1986) Patterns of distribution of straight-winged insects of Northern Asia. Novosibirsk: Nauka Publishing House. 236 p. [in Russian]
- Sergeev MG (2004) New data on Orthoptera near Novosibirsk. Eurasian entomological journal 3(3): 173-174.
- Sergeeva EV, Kapitonov VI (2017) New findings of Phaneroptera falcata (Poda, 1761) (Orthoptera, Tettigoniidae) in the Tyumen region. Eurasian entomological journal 16(6): 577-578.
- Shik SM (2010) On the boundaries of the distribution of glaciers in the Central part of European Russia. Bulletin of the Commission for the study of the quaternary 70: 101–107. [in Russian]
- Sibrava V, Bowen DQ, Richmond GM (1986). Quaternary Glaciations in the Northern Hemisphere. Quaternary Science Reviews 5: 1-514.
- Sokolovskis K, Suveizda J (2012) First record of Phaneroptera falcata (Poda, 1761) (Orthoptera, Phaneropteridae) in Latvia. Latvijas entomologs 51: 155-157
- Spiridonov AI (1954) Development of river valleys in the center of the Russian plain. Priroda 12: 54-59. [in Russian]
- Stohr O, Illich IP (2011) Gemeine Sichelschrecke Phaneroptera falcata (Poda 1761) neu für das Bundesland Salzburg. Haus der Natur 19: 90-94.
- Stolbov VA, Kuzmin IV, Ivanov SA, Kamp Y (2016) Expansion of the Northern borders of arthropod ranges in the Trans-Urals (Western Siberia). Eurasian entomological journal 15(2): 99-103.
- Storozhenko SY (2004) Long-whiskered straight-winged insects (Orthoptera: Ensifera) of the Asian part of Russia. Vladivostok: Dalnauka Publ. 280 p. [in Russian]
- Storozhenko SY, Paik JC (2007) Orthoptera of Korea. Vladivostok: Dalnauka. 232 p. [in Russian]
- Todisco V, Gratton P, Cesaroni D, Sbordoni V (2010) Phylogeography of Parnassius apollo: hints on taxonomy and conservation of a vulnerable glacial butterfly invader. Biologi-

- cal Journal of the Linnean Society 101(1): 169-183. https://doi.org/10.1111/j.1095-8312.2010.01476.x
- Wang T, Zhu Q, Heller KG, Zhou Z, Shi F (2019) Phylogenetic relationships and phylogeography of the genus Sinocyrtaspis Liu, 2000 (Orthoptera: Tettigoniidae: Meconematinae) reveal speciation processes related to climate change. Phylogenomics 45(1): 144-159. https://doi.org/10.1111/syen.12384
- Wilson J (2012) DNA barcodes for insects. DNA barcodes. Methods and protocols. Springer: Humana Press 17-46.
- Yuferev GI (2011) Invasion of the Phaneroptera falcata in the Kirov region. Biological monitoring of natural and man-made systems 1: 1-81. [in Russian]
- Zuna-Kratky T, Karner-Ranner E, Lederer E, Braun B, Berg HM, Denner M, Bieringer G, Ranner A, Zechner L (2009) Verbreitungsatlas der Heuschrecken Ostösterreichs. Wien: Naturhistorisches Museum. 303 p.